Jarrell ISD Attendance Zone Committee Meeting

Meeting 1 October 30, 2024

Meeting Agenda

- Welcome
- □ State of the District: Demographic Report & Enrollment Trends
- Committee Overview
- Group Activity & Group Feedback Opportunity
- Next Steps



Meeting Norms

- Do your best to attend all meetings –
 content and decisions will build from meeting to meeting
- ☐ Hear & respect all voices and opinions.
- Everyone participates no one dominates.
- Do your best to represent the entire community in the attendance zone planning process.
- Consider the educational needs of all students.
- □ Take personal breaks as needed.
- ☐ Start and end on time.

Vision & Mission



Inspiring Excellence

Cultivating Innovation

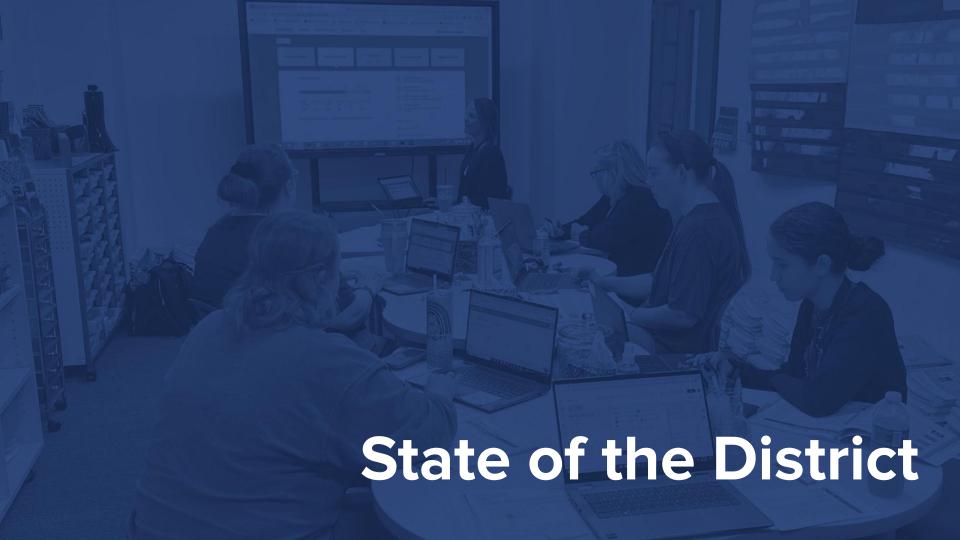
The Jarrell community provides pathways for individual student success

Process Overview



Middle School SEPTEMBER Attendance Zones Establish a committee to include **Timeline** administrators & community stakeholders. **OCTOBER** form. NOVEMBER Attendance Zone Webpage. **DECEMBER JANUARY** · Hold 3rd Meeting: Jan. 8th @ 5:30 at JISD Admin -Review stakeholder input & determine top attendance 5 zone plan. · Invite staff to give additional input for staff assignment process. 6 · Post information on the JISD Attendance Zone Webpage. MARCH · Give campus tours for staff. · Inform parents of attendance For more information, contact studentservices@jarrellisd.org

Updated: 9/2024





Austin New Home Ranking Report

ISD Ranked by Annual Closings – 2Q24

Rank	District Name	Annual Starts	Annual Closings	Inventory	VDL	Future
1	HAYS CISD	3,428	3,396	2,375	4,471	41,882
2	GEORGETOWN ISD	1,882	1,905	1,347	2,969	23,154
3	LEANDER ISD	1,678	1,884	998	2,217	5,055
4	LIBERTY HILL ISD	1,690	1,649	1,024	3,052	8,242
5	HUTTO ISD	1,098	1,471	440	955	13,480
6	MANOR ISD	745	1,156	535	1,258	14,916
7	JARRELL ISD	1,189	1,020	594	2,339	8,967
8	AUSTIN ISD	756	861	2,360	997	11,063
9	BASTROP ISD	507	781	419	2,960	20,099
10	PFLUGERVILLE ISD	730	738	435	826	11,151
11	KILLEEN ISD	916	727	600	2,267	5,302
12	DEL VALLE ISD	749	712	665	2,015	27,672
13	DRIPPING SPRINGS ISD	423	632	287	1,028	7,161
14	ELGIN ISD	634	600	410	1,033	12,555
15	BELTON ISD	681	562	405	2,095	1,873
16	ROUND ROCK ISD	648	557	447	1,095	2,363
17	LAKE TRAVIS ISD	315	514	293	1,110	3,723
18	SAN MARCOS CISD	446	511	397	847	7,989
19	LOCKHART ISD	515	501	318	623	20,347
20	TEMPLE ISD	412	295	238	1,132	2,737

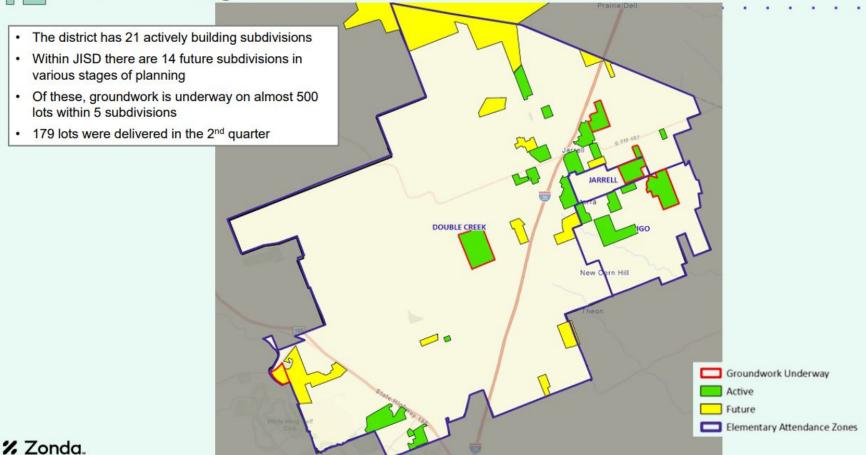


^{*} Based on additional research by Zonda Education

^{**} Totals DO NOT include age-restricted communities



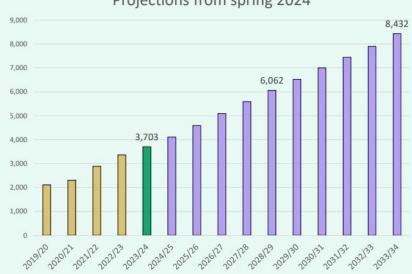
District Housing Overview



.

Key Takeaways

Enrollment Forecast Projections from spring 2024




- Jarrell ISD enrollment has grown more than 1,400 students in the last 5 years, and grew about 350 students from last year
- New home starts and closings to date in 2024 in JISD are on up compared with the same period in 2023
- The district has roughly 600 homes currently in inventory with more than 2,300 additional lots available to build on
- Groundwork is underway on more than 500 lots within 5 subdivisions
- Jarrell ISD is forecasted to enroll roughly 6,000 students by 2028/29 and over 8,400 students by 2033/34



Why a Committee?

You are here as a *valuable voice* in the district planning process.

You will study the potential needs of the district and **work collectively** to determine parameters, review options, and ultimately select a plan that will be recommended to the Board of Trustees for their consideration.



Committee Breakdown

- Over 30 citizens have responded to the invitations to volunteer to join this committee.
- ☐ Committee Members represent a diverse cross-section of the JISD community.
 - □ Parents & Non-Parents
 - Campus & District Staff
 - □ Community & Business
 - Mix of Backgrounds & Geographic Representation
- ☐ Including varying perspectives from the entire community is very important to the process.

Committee Goals

To help the district plan for the future, the Attendance Zone Committee is charged with considering options to:

- Relieve capacity issues at Jarrell Middle School.
- Recommend attendance zones that account for student demographics and geography.
- Ensure opportunities for community feedback.
- Provide a recommendation to the Board of Trustees who will ultimately determine the plan selected.



At your table:

Brainstorm parameters/critical considerations.

List these on the chart paper.

Prepare to share.

Rank parameters/High Priorities

Indicate the highest priorities/considerations by placing a dot beside the item.



At your table, discuss:

- Anything that stands out
- Any questions you have
- Your general opinions of what you have heard so far
- Things you need more information on

Choose one spokesperson to share your table's main takeaways with the rest of the large group.



Looking ahead...

- Look for an email with a survey. This will allow for any additional questions/comments you want the district to follow up on.
- Next meeting: Wednesday, December 11th at the JISD Admin.
- Our discussion will include:
 - Review plans prepared by Zonda Education
 - Group Feedback: Identify Pros/Cons
 - Individual Feedback: Rank Plans

Schedule

Meeting	Date	Time	Location
Meeting 1	Tonight	5:30	Jarrell ISD Admin
Meeting 2	Dec. 11th	5:30	Jarrell ISD Admin
Meeting 3	Jan. 8th	5:30	Jarrell ISD Admin
Other	*Wednesday, Feb. 19th	6:30	*Potential Recommendation Presentation to Board of Trustees

